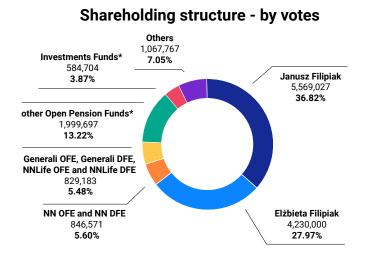


IT solutions manufacturer and integrator

Shareholding structure of Comarch S.A.



Others 1,030,167 12.67% Janusz Filipiak Investments Funds* 1,997,027 584,704 **7.19** % 24.55% other Elżbieta Filipiak Open Pension Funds* 846,000 1,999,697 10.40% 24.59% Generali OFE, Generali DFE, NNLife OFE and NNLife DFE NN OFE and NN DFE 846,571 **10.41%** 829,183 10.20%

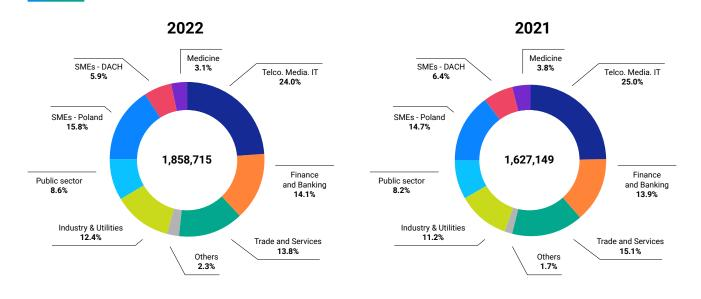
Shareholding structure - by shares

Selected financial data in Comarch Group (in thousands of PLN)	2022	2021	2020	2019
Revenue	1,858,715	1,627,149	1,536,753	1,437,423
Operating profit (loss)	147,606	187,227	191,561	143,383
Profit (loss) before income tax	153,367	174,290	164,254	142,369
Net profit (loss) attributable to shareholders	107,848	123,038	120,631	104,846
Total assets	2,271,982	2,110,248	2,003,558	1,842,711
Liabilities and provisions for liabilities	992,292	912,886	905,011	871,955
Non-current liabilities	256,283	244,006	252,43	257,351
Current liabilities	736,009	668,880	652,581	614,604
Equity attributable to shareholders	1,277,519	1,185,912	1,080,039	952,123
Share capital	8,133	8,133	8,133	8,133
Depreciation	93,796	92,099	86,291	84,929
EBITDA	241,402	279,326	277,852	228,312
Investment expenditures	167,247	245,761	130,825	56,344
Number of shares	8,133,349	8,133,349	8,133,349	8,133,349

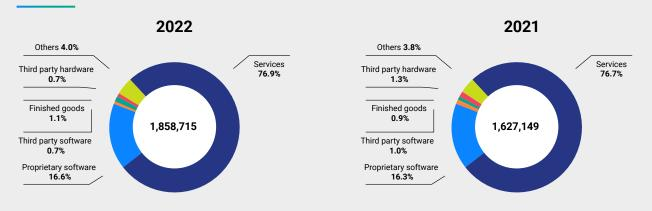
COMARCH

2

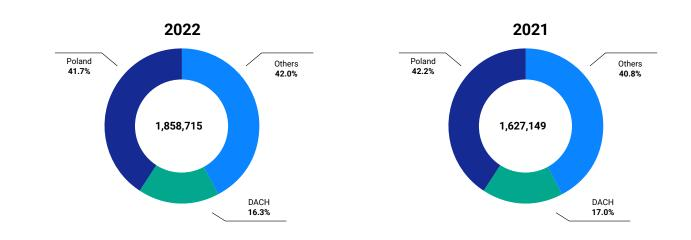
Comarch Group's revenue structure by customers




Revenue structure of the Comarch Group by type



Geographical structure of Comarch Group revenues



Comarch share price for WSE in the period 1.01.2022 – 31.12.2022



Comarch S. A. shares have been listed on the primary market on the Warsaw Stock Exchange since 1998 and are included in the following indices:

- WIG-INFO,
- WIGtech,
- <u>mWIG40</u>,
- InwestorMS,
- WIG-Poland,
- <u>WIG.</u>







COMARCH

Contact IR

phone: (12) 687 78 22 e-mail: ir@comarch.com www.comarch.com